

WHY USE AN INDUSTRIAL VACUUM?

Industrial manufacturing processes that involve metal cutting produce residual swarf mixed with cutting oil or lubricants that are commonly collected into tanks. Using an industrial vacuum for separating cutting oil and swarf is a practical and efficient solution for managing this material, allowing easy separation and collection for recycling or safe disposal. This helps to maintain a clean and safe work environment, improve machinery efficiency, and reduce the overall environmental impact of industrial manufacturing processes.





CLEAN AND REUSE



Recovery and reuse of clean lubricants, coolants and cutting oil



Saving on oil purchase and chips disposal costs




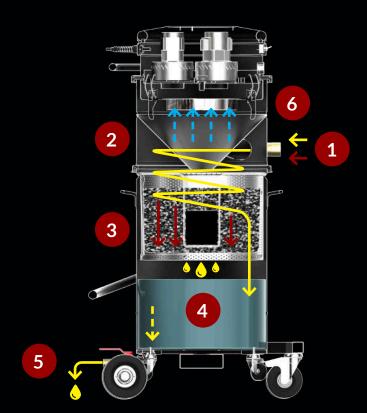
Maintenance time reduction and avoid downtimes



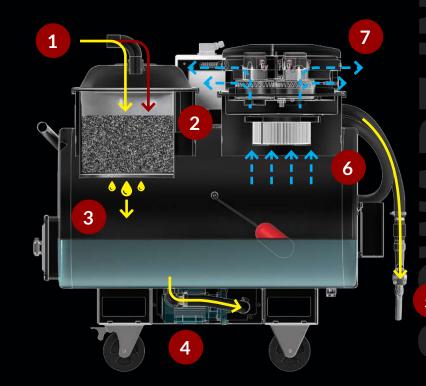
WORKING PRINCIPLE

- 1. The oil and the swarf get sucked into the inlet.
- 2. The mixture travels around the cyclone in a circular motion.
- 3. The swarf gets separated from the oil with a metal basket and a PPL filter with 150 µ efficiency.
- 4. The clean oil gets collected in the metal bin.
- 5. The oil can easily be discharged to be collected and reused.
- The air passes trough an oil proof filter that traps the oil mist and protects the motors.





- The oil and the swarf get sucked into the inlet.
- 2. The swarf gets separated from the oil in the metal basket.
- 3. The Oil it's collected into the vacuum tank.
- 4. 4. The external pump blows out the oil.
- 5. The oil goes out of the tank to be collected and reused.
- The air passes through an oil proof filter that protects the motorhead from oil mists.
- The filtered air gets to the 3 by-pass motors and gets out clean in the environment.



Swarf

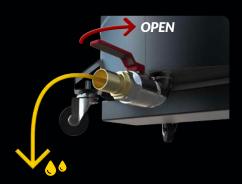
Lubricant

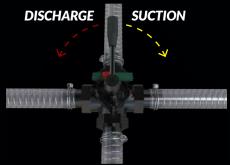
Air

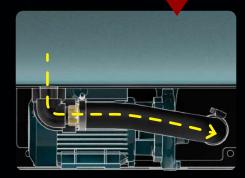
HOW TO CHOOSE

DISCHARGE SYSTEMS FOR LIQUIDS

SIMULTANEOUS SUCTION AND DISCHARGE!







GRAVITY

The liquid is discharged by means of a manual ball valve placed at the bottom of the container.

REVERSE FLOW

A practical lever, installed on the rear part of the vacuum cleaner, allows to rapidly select between vacuuming or discharging operation mode. The reverse flow system uses the exhaust air from the turbine, ensuring the efficiency and speed of the operation

EXTERNAL PUMP

The vacuum cleaner is equipped with an external pump in order to empty the tank. The pump's level sensor automatically interrupts intake upon reaching maximum capacity. In the same way, the level sensor instructs the machine to interrupt discharge operations once minimum level is reached.

DISCHARGE SYSTEMS FOR SOLIDS







MANUAL

A metal basket is installed inside the vacuum container, retaining all the swarf and letting the collected oil fall. Thanks to the 2 handles it's easy to lift and empty the metal basket manually or by means of web slings.

HOPPER

Above the vacuum's tank is installed a tiltable hopper. A metal basket, paired with a PPL filter, is placed inside the hopper. The two act as a sieve, separating any solid particle eventually present from the vacuumed liquid and allowing a comfortable and safe discharge of the swarf

VACUUM UNITS



SINGLEPHASE MOTOR

Generate high vacuum performances, conceived for non-continuous use. Each motor is managed by an independent switch, allowing the operator to control suction performances.

- Powerful and highly reliable
- Long lasting life, up to 1300 hours

FILTERS



OIL PROOF CARTRIDGE

A filter designed to prevent the suction unit from being damaged by oil or other liquids that are being sucked up.



SIDE CHANNEL BLOWER

The suction unit is a side channel blower with direct coupling between motor and impeller. The side channel blower is equipped with a safety valve to guarantee continued work in complete safety, without any maintenance.

- Continuous duty 24h and 7 days per week
- No need of maintenance



METAL BASKET WITH PPL FILTER

A PPL filter with a 150µ efficiency and a metal basket separate even the smallest solid particles, making the filtered liquid suitable for reuse. The PPL filter can be washed and reused easily.

EVERY VACUUM IS UNIQUE

Every Depureco vacuum has unique features to better suit your needs for your business. Choose the best combination to build your perfect Depureco Industrial Vacuum for the metalworking industry!



TANK CAPACITY

Choosing the right size tank size will fit your maintenance needs



OIL FILTRATION EFFICIENCY

To recover the largest quantity of oil possible



To perfectly adapt the product to your industry




DISCHARGE TYPE

To fit your disposal or recycling needs

OIL & SWARF OVERVIEW



	M 70 OIL	M 100 OIL	CLEAN OIL	FROG	RAM 250
MANUAL	•	•			
REVERSE FLOW			•	•	
PUMP FOR CONTINUOUS DISCHARGE					
LIQUID CAPACITY	18 gal ■■	26 gal 	26 gal ■	34 gal	66 gal
SOLID CAPACITY	10 gal	13 gal	13 gal	11 gal	18 gal



RAM 280 MP	RAM 500 MP	RAM 500 T	RAM 500 T MP	RAM 1000 AV	
				-	
•	•	•	•		
74 gal	74 gal	132 gal	132 gal	264 gal	
11 gal	11 gal	11 gal	18 gal	11 gal	

M 70 OIL



Liquid capacity: 18 gal Solid capacity: 10 gal

Suction time: 18 gal/18 sec Discharge time: 18 gal/20 sec

Dimensions: in 28 X 18 X 57 h





M 100 OIL

Power: 3.3 HP

Liquid capacity: 26 gal Solid capacity: 13 gal

Suction time: 26 gal/26 sec

Dimensions: in 27 X 18 X 55 h

Scan the QR-Code to watch the video

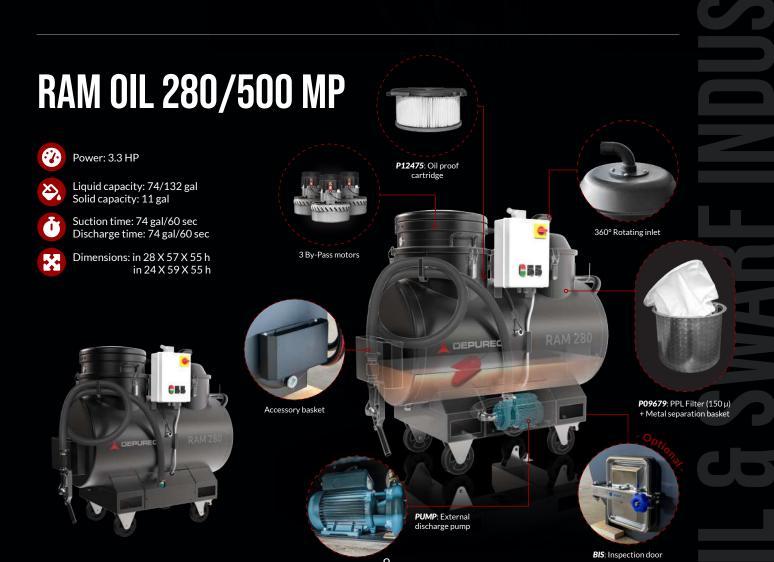












CLEAN OIL T



Liquid capacity: 26 gal Solid capacity: 13 gal

Suction time: 26 gal/26 sec Discharge time: 26 gal/92 sec

Dimensions: in 33 X 28 X 64 h



Scan the QR-Code to watch the video





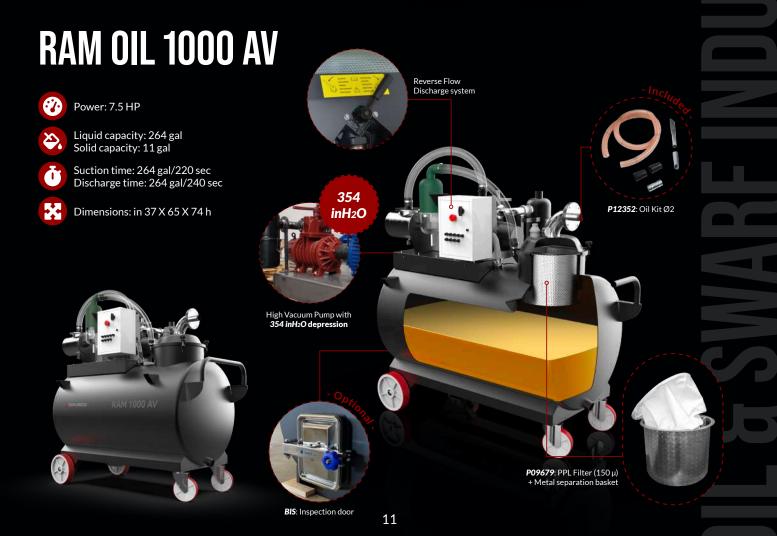
RAM OIL 250 T

- Power: 4 HP
- Liquid capacity: 66 gal Solid capacity: 18 gal
- Suction time: 66 gal/52 sec Discharge time: 66 gal/100 sec
- Dimensions: in 33 X 61 X 70 h









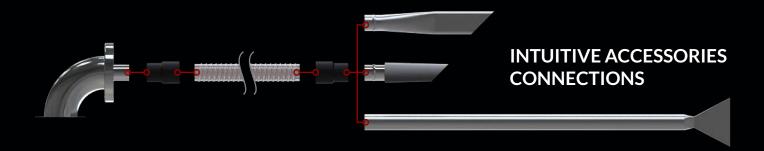


Technical data	Units	M 70 Oil / P	M 100 Oil	Clean Oil T	Frog Oil	Ram 250 T
Motor type		2 By-Pass	3 By-Pass	Side Channel Blower	2 By-Pass	Side Channel blower
Power	HP	2.7	3.3	4.63	2.7	4
Voltage Frequency	V Hz	120 60	120 60	480 60	120 60	480 60
IP Insulation class				55 F		55 F
Maximum vacuum	inH ₂ O	94	98	90	94	116
Vacuum in continuous run	inH ₂ O			80		104
Maximum air flow	CFM	230	336	300	230	198
Suction time	gal/sec	18/18	26/26	26/26	34/30	66/50
Dumping time	gal/sec	18/20		26/92	34/50	66/100
Suction inlet	Øin	2	2	2	2	2
Noise level - (EN ISO 3744)	dB (A)	70	72	78	70	72
Liquid capacity	gal	18	26	26	34	66
Solid capacity	gal	10	13	13	11	18
Dimensions	in	28 X 18 X 57 h	27 X 18 X 55 h	27 X 18 X 55 h	28 X 47 X 52 h	33 X 61 X 70 h
Weight	lb	198	198	242	209	485
Primary discharge type		Gravity	Gravity	Reverse flow	Reverse flow	Discharge pump
Optional discharge type		Discharge pump			Discharge pump	
Primary filter						
Туре		Oil Proof cartridge	Oil Proof cartridge	Oil Proof cartridge		Oil Proof cartridge
Secondary Filter						
Туре		PPL Filter	PPL Filter	PPL Filter	PPL Filter	PPL Filter



Ram 280 MP	Ram 500 MP	Ram 500 T	Ram 500 T MP	Ram 1000 AV
3 By-Pass	3 By-Pass	Side Channel Blower	Side Channel Blower	Rotary vane pump
3.3	3.3	6.5	3.3	7.5
120 60	120 60	480 60	120 60	480 60
		55 F	55 F	55 F
98	98	160	98	354
		138		314
336	336	180	336	176
74/63	132/63	132/120	132/120	264/220
74/60	132/60	132/120	132/120	264/240
2	2	2	2	2
72	72	72	72	82
74	132	132	132	264
11	11	18	18	11
28 X 57 X 55 h	24 X 59 X 55 h	24 X 59 X 70 h	24 X 59 X 70 h	37 X 65 X 74 h
333	425	705	705	1015
Discharge pump	Discharge pump	Discharge pump	Discharge pump	Reverse flow
Oil Proof cartridge	Oil Proof cartridge	Oil Proof cartridge	Oil Proof cartridge	
PPL Filter	PPL Filter	PPL Filter	PPL Filter	PPL Filter

ACCESSORIES




ACCESSORIES KIT



CONNECTIONS



FINAL ACCESSORIES



OPTIONALS



P09679

PPL filter 150µ efficiency



P09678

TNT disposable filter



P12475

Oil proof cartridge




PUMP

Continuous discharge pump



BIS

Inspection door



ADDITIVE MANUFACTURING Industrial Vacuum Systems essential for post-processing operations and maintenance, ensuring high-quality production and reducing the risk of equipment damage. **CNC ROOM** Industrial vacuum systems for CNC machinery applications, providing efficient and reliable removal of oil, coolant and oil **SANDBLASTING** mists to maintain optimal operating and environment conditions, extending the lifespan of the equipment. Solutions providing efficient recovery of sand or steel grit, improving safety and

effectiveness of the processes.

METALWORKING

Highly efficient, large collection and costeffective solutions for keeping workspaces clean and safe.

WAREHOUSE

Versatile and effective solutions for general cleaning or overhead applications offer powerful suction and filtration capabilities to maintain clean and safe workspaces.

WELDING

Solutions to effectively capture and remove hazardous welding fumes and particulates, promoting a safer and healthier work environment.

INDUSTRIAL PAINTING

Vacuum solutions providing effective removal of overspray, dust, and debris, resulting in high-quality finishes and reduced contamination, ensuring a safe and healthy work environment.

MORE THAN 180 INDUSTRIAL VACUUMS DISCOVER MORE ON DEPURECOUSA.COM







